





Flow Switch






Danger! Disconnect power to heat pump before performing this operation.

Flow Switch

















High Pressure Switch




Low Pressure Switch

Defrost Sensor






Water Temp Sensor



Water Temp Sensor



Control Box Components







Control Box Components




Control Box Components Control Board




Control Box Components Transformer




Control Box Components Contactor



Control Box Components Fan Capacitor



Control Box Components Fan Relay



Fan Motor








When replacing fan motor, remove entire fan assembly (disconnect wiring) then remove fan motor to avoid losing fan motor mounting nuts. Reassemble in reverse order.

Control Box Components Compressor Capacitor



Compressor Testing





Compressor Testing








Fan Blade Assembly



Water Manifold







Questions?